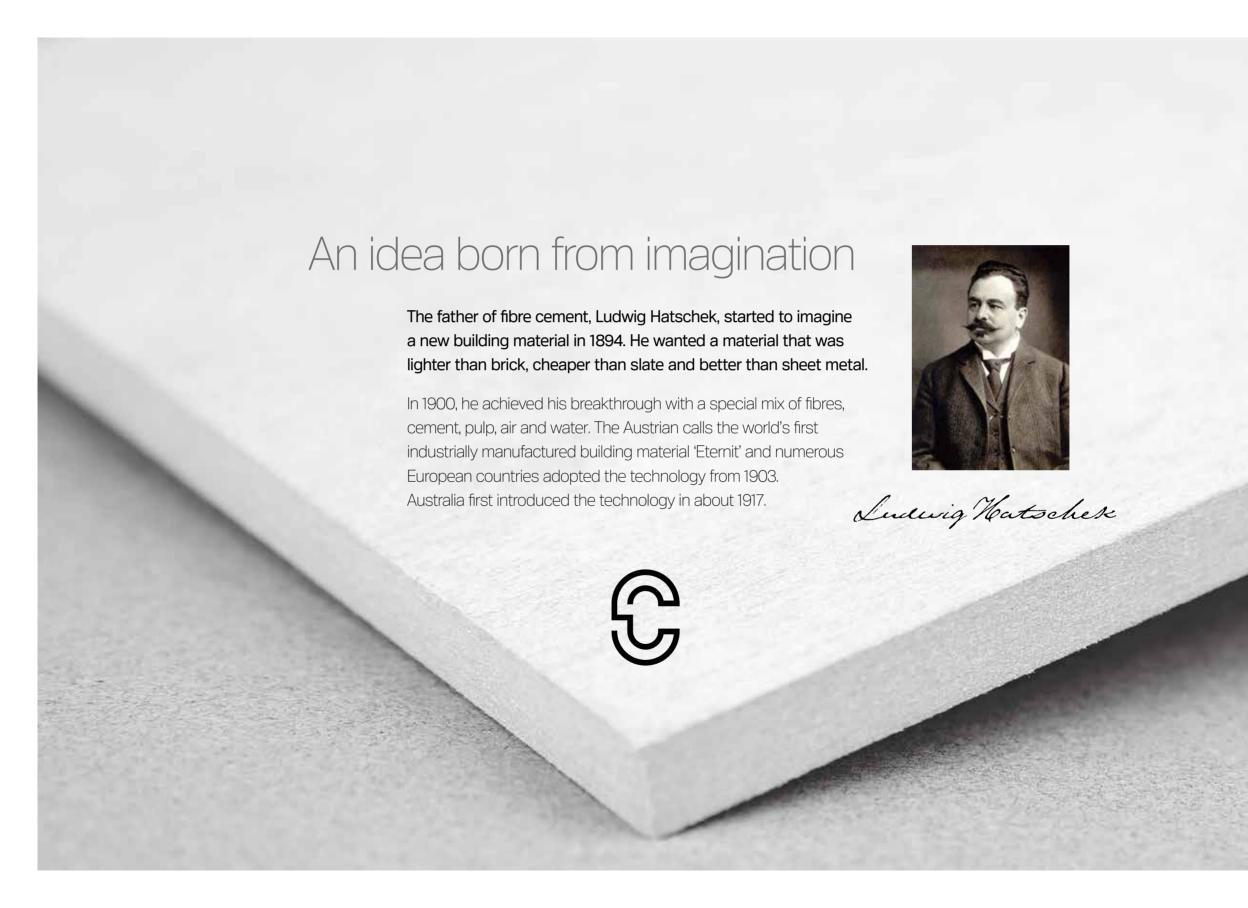
## CEMINTEL

CEMENT INTELLIGENCE





## A product of nature





## Unparalleled design flexibility

Fibre cement is perhaps one of the most flexible design building materials available today.

It can be manufactured in numerous panel sizes and thicknesses.

It can be cut into various shapes and patterns.

It can be compressed for high strength applications.

It can be used in acoustic systems.


It can be used as a superior wet area


lining product.

It can be painted.

It can be tiled.

It can be used for fire resistance applications.










the natural beauty of Barestone













woodlands Smoked




Simulate the warmth and natural look of timber, but without the maintenance.




A vibrant inner city community of Sydney just got more beautiful.


Barestone
















Fibre cement can be cut to any shape to customise your building.



Hard wearing & durable
Barestone



SAVANNAH MIST




















More than a feature, make a bold statement with Barestone




providing a definitive Edge














Concrete C A natural union C timber





This project showcases the extensive range available from Cemintel. With your creativity and our range of products, design flexibility is unlimited.




Cemintel

**SEE THE POSSIBILITIES** 















Creating a Queenslander in NSW

Scarborough






Express yourself with


ExpressVall






















Living on the edge
Urban Grey




Bon Appétit Barestone

















woodlands Smoked

> QUARRY Urban Grey








Urban Grey

















Whiteish Base





















A bush gem Barestone




Territory products enhance any interior space.



Back to basics
Urban Grey













Barestone



ARCHITECT: WATERSHED DESIGN PHOTOGRAPHY: SIMON WHITBREAD




Barestone

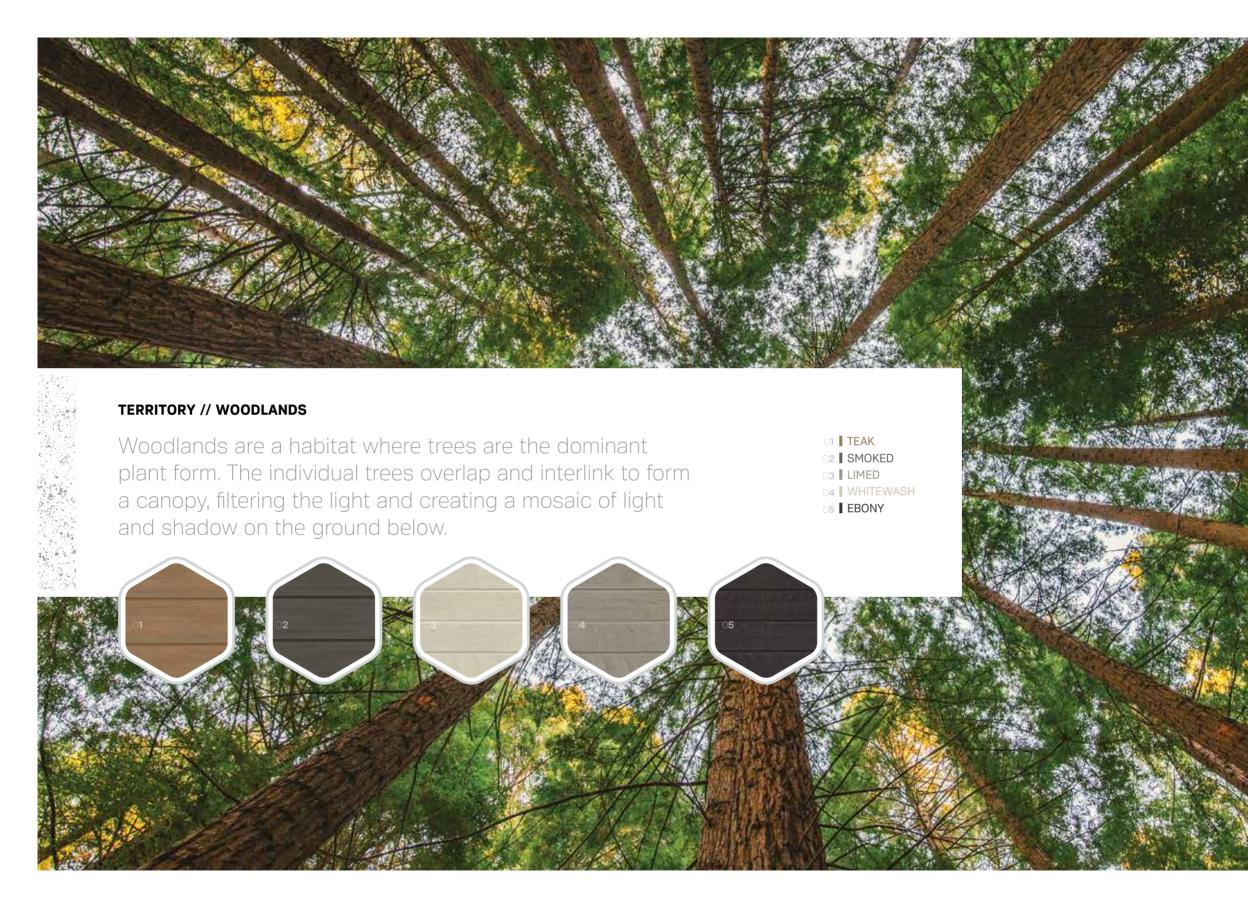




ARCHITECT: WATERSHED DESIGN PHOTOGRAPHY: SIMON WHITBREAD












#### **TERRITORY // SAVANNA**

Picture the hot and humid temperature of the savanna creating a haze as far as the eye can see. A random cloud floats across the sky, forming a shadow that offers a moment of relief from the hot sun. Animals move from tree to tree in search of shade. When the rain comes a mist forms that heightens the scent of eucalypts that scatter the landscape. It is the tones of these eucalypts that inspire the smooth finish of the Savanna range.



### **TERRITORY // CANYON**

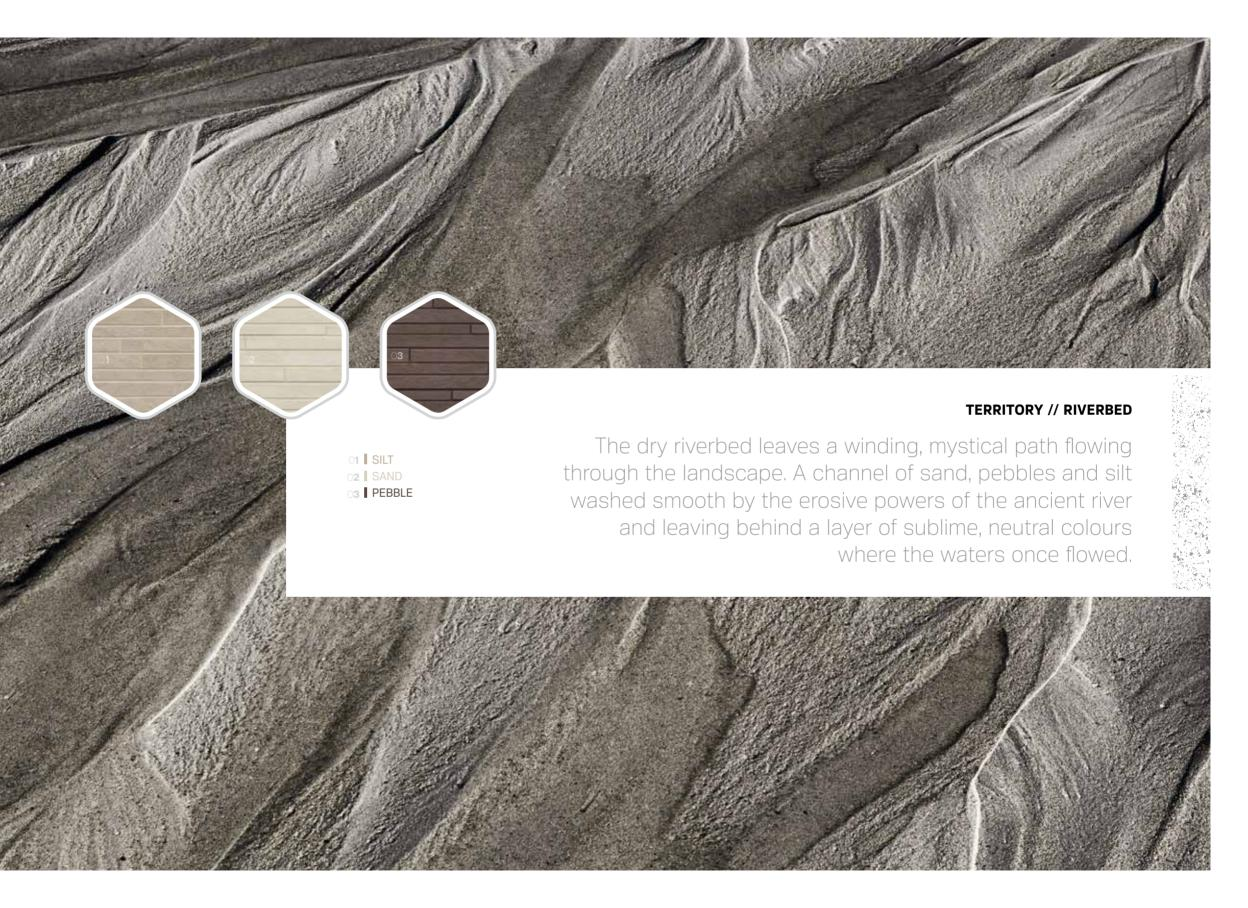
Rivers carve their way through the landscape to form canyons over geological timescales. These breathtaking landscapes, fully exposed to all of the elements with no protection, reveal beautiful rippled, layered and mottled surfaces. Each canyon is perfect, individual and inspiring, putting into perspective the grandiosity of Mother Nature.

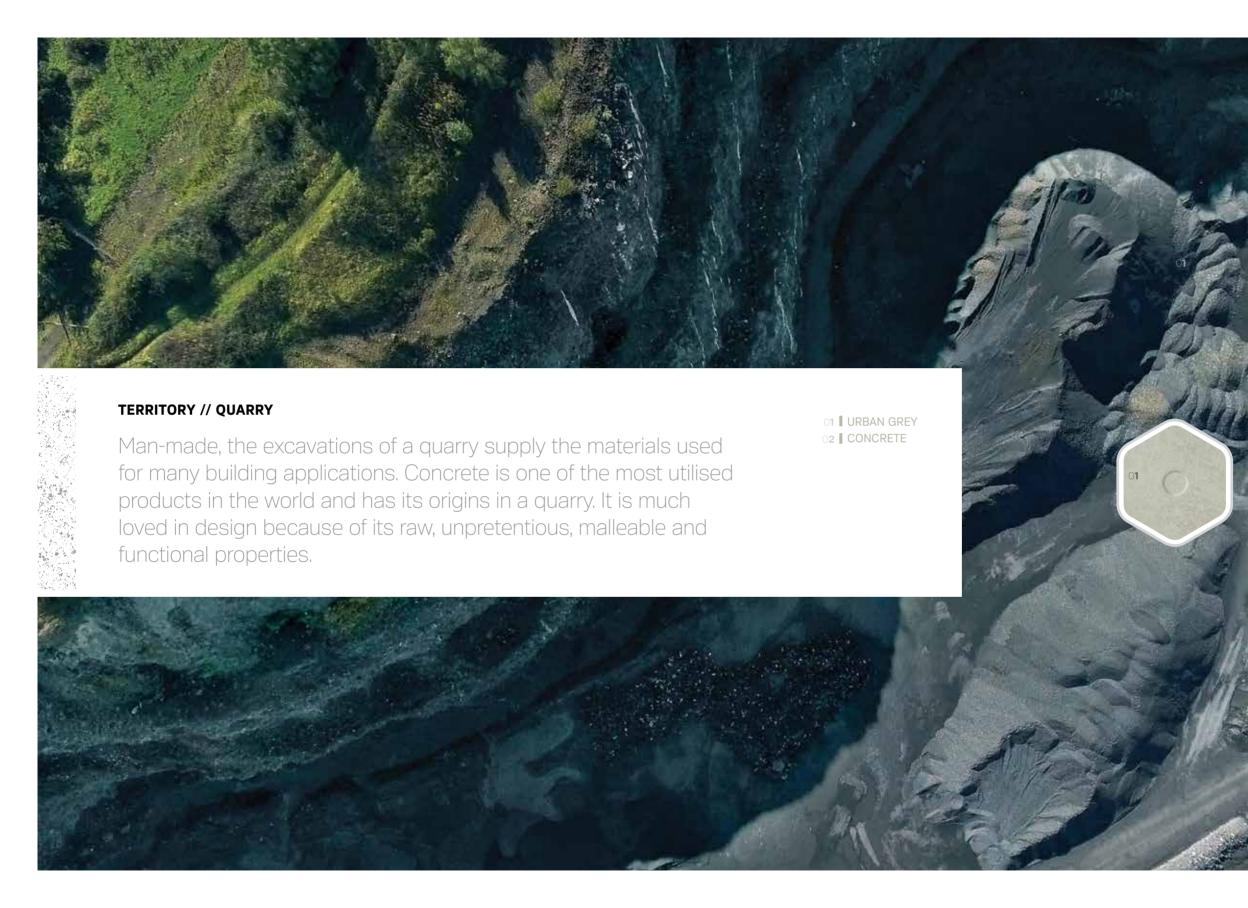


## TERRITORY // STEPPE

The dry, grassy and arid plains of the steppe have distinct seasonal changes in temperature, with cold winters and warm summers. These extremes are reflected in the sepia tones seen on the steppe, colours that evoke timeless, wide open spaces.












# TERRITORY // RIDGE

Narrow, elevated rocky outcrops create distinct lines across the landscape. The channels of Ridge mirror this defined linear pattern. Add a metallic paint finish to these tapered lines and you get a delightful and ever-changing profile, as light plays on the surface. Not for the faint-hearted, Ridge creates a strong visual presence.






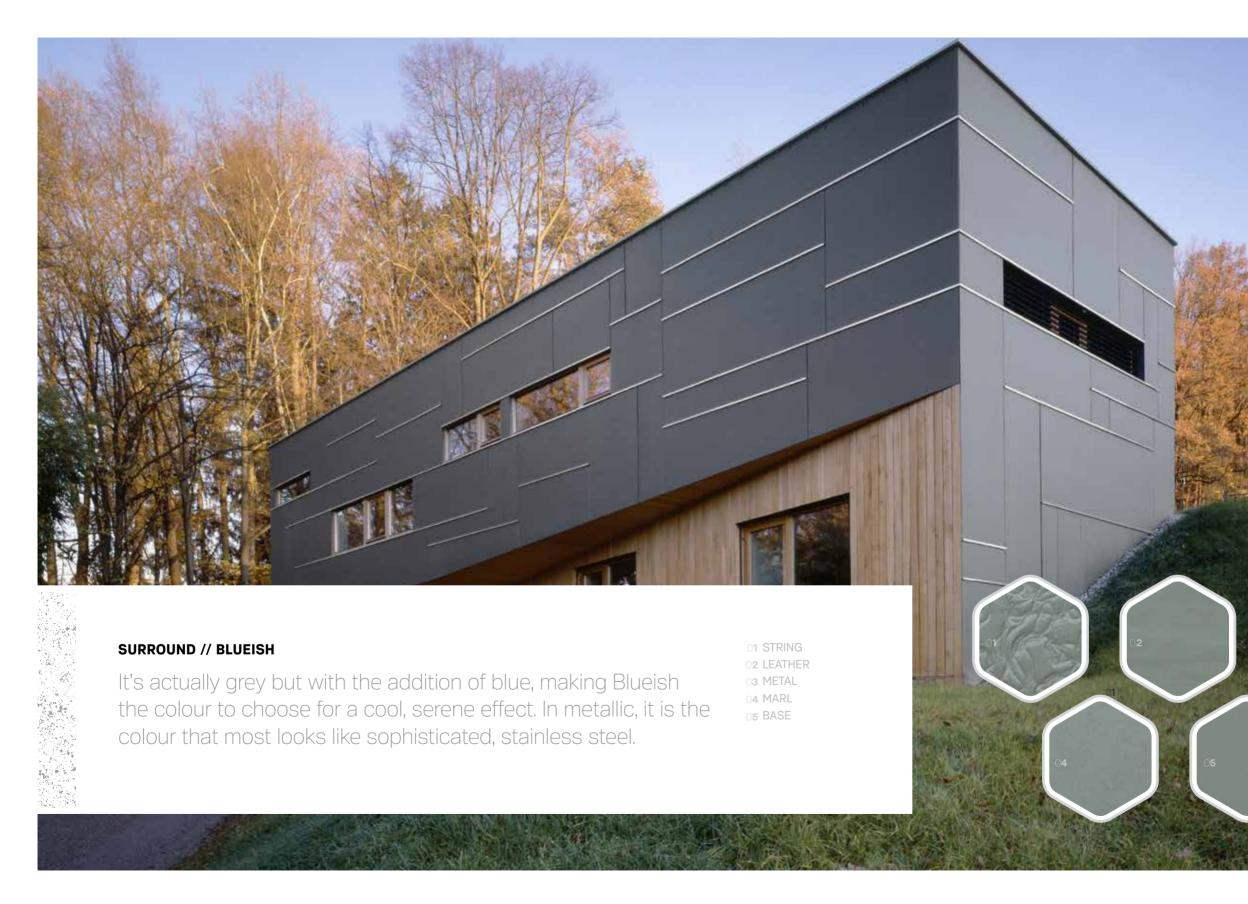


## SURROUND // GREYISH

Based on the colour of concrete slurry, Greyish is a dense, warm colour that works well on its own for a subdued effect or as a complement to bolder colours.












# **SURROUND // GREENISH**

Inspired by the warm, muted greens of the Australian Eucalypt, Greenish makes a direct connection with the natural landscape for every type of project.



# SURROUND // BLACKISH

Deep and dark, Blackish is the most monumental of all the colours. It is stunning on its own in a combination of smooth and textured finishes.





